# TECHNICAL DATA VENT FRAME 100, brushed stainless steel



# SURFACE-MOUNTED AIR VENT FOR SUPPLY AND EXHAUST AIR

# DESCRIPTION

- Surface-mounted air vent for supply and exhaust air, for flexible use in all interior spaces
- 30 millimeter wide vent frame
- Installation on ceilings and walls
- 100 percent free cross section for DN 100 air ducts
- Combination option with tecanno inserts for air regulation and filtration
- Flush cover guarantees unchanging design
- Symmetrical, flow-optimised passage of air
- Protected design patent, handcrafted in Germany
- Front made of brushed stainless steel; base plate made of sheet steel with electrostatic powder coating (RAL colour 9005-20, layer thickness approx. 60 μm)

# **TECHNICAL DATA**

Manufacturer		Tecanno		
Туре		Vent FRAME 100, brushed stainless steel		
Dimensions L x W x H (mm)		220 x 220 x 14		
Connecting Piece ø (mm)		99		
Weight (g)		1,250		
Front material		Brushed stainless steel		
Material		Sheet steel with powder coating	Sheet steel with electrostatic powder coating	
Standard RAL colour		9005-20 layer thickness approx. 60 µm		
Item No.		0033100-9005-20		
ACCESSORIES	VOLUME FLOW REGULATOR	FILTER INSERT	REPLACEMENT FILTER (5 x)	
Item No.	10100	20100	30100	

Accessories, if required, must be ordered separately.





FILTER INSERT 100

VOLUME FLOW REGULATOR 100

# TENDER SPECIFICATION

Tecanno air vent FRAME 100, brushed stainless steel, for supply and exhaust air in design-type construction. For installation on ceilings and walls via 100 mm connecting pieces. 100 percent freely usable cross section. Can be combined with VOLUME FLOW REGULATOR or FILTER INSERT from Tecanno. The flush cover ensures a consistently slim design with a symmetrical, flow-optimized air throughput. Front made of brushed stainless steel; base plate made of sheet steel with electrostatic powder coating (RAL 9005-20). Handcrafted in Germany. Registered design patent.

#### Manufacturer: Tecanno

Type: Vent FRAME 100, brushed stainless steel Dimensions L x W x H (mm): 220 x 220 x 14 Item No.: 0033100-9005-20

# CONFIGURATION

The air vent has a 100 percent freely usable cross-section that accepts a VOLUME FLOW REGULATOR or FILTER INSERT. The VOLUME FLOW REGULATOR can be combined with a filter. Adding a VOLUME FLOW REGULATOR to the air vent allows the air flow rate to be regulated. This facilitates a variety of acoustic data and pressure reductions. For exhaust air filtration, the FILTER INSERT is ideal. The accessories can be inserted into the vent connecting piece separately. The flush cover hides the system and ensures a consistently slim design.

# ACCESSORIES

To supplement the air vents, we provide inserts for air regulation or air filtration.

- VOLUME FLOW REGULATOR: For supply or exhaust air. The VOLUME FLOW REGULATOR for air regulation can be combined with a filter (Item: REPLACEMENT FILTER) to allow exhaust air regulation.
- FILTER INSERT: For exhaust air. FILTER INSERT cannot be regulated.
- REPLACEMENT FILTER: 5 filters for use in the VOLUME FLOW REGULATOR or FILTER INSERT.


More information under »Acoustic data and pressure reductions« and on the relevant accessories' data sheets.

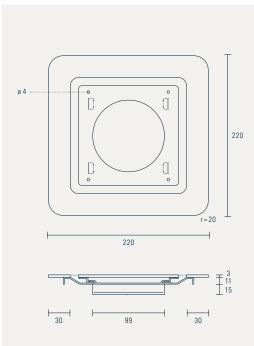
## **ORDERING INFORMATION**

Air vent:	Vent FRAME 100, brushed stainless steel	
	(Item No. 0033100-9005-20)	
Accessories*:	VOLUME FLOW REGULATOR 100	
	(Item No. 10100) or	
	FILTER INSERT 100 (Item No. 20100)	

\* The accessory (VOLUME FLOW REGULATOR and FILTER INSERT) is not included in the scope of delivery. Accessories, if required, must be ordered separately.







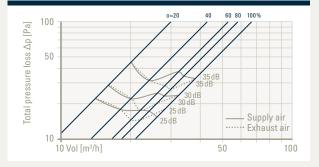
All dimensions in mm

# ACOUSTIC DATA AND PRESSURE REDUCTIONS VENT FRAME 100, brushed stainless steel

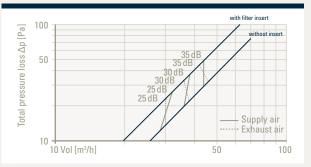
#### SOUND POWER LEVEL/PRESSURE REDUCTION

The flow rate is set by turning the volume flow regulator (o = degree of opening), which can be inserted into the vent connecting piece as required. Alternatively, the filter insert serves as a dust filter. Without any insert, the valve has a freely usable cross section. The volume flow regulator can be combined with a filter.

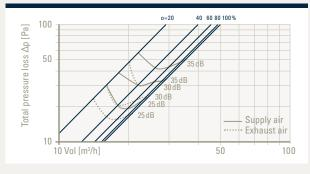
#### With volume flow regulator



# With filter insert/without insert



# With volume flow regulator and filter



#### DEFINITIONS

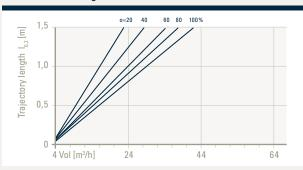
Vol in m<sup>3</sup>/h: Volume flow rate per air vent o: Volume flow regulator opening degree in %  $\Delta p$  in Pa: Total pressure loss  $L_{wA}$  in dB(A): A-weighted sound power level

#### TRAJECTORY LENGTH

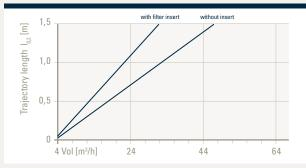
The trajectory length  $l_{0.2}$  displayed in the diagram indicates the distance between outlet and the point in the air current (lsotherm) at which the speed drops to 0.2 m/s.

**Recommended installation for supply air:** Ceiling installation: 1 m distance from both sides of corner to vent edges. Wall installation: 0.3 m distance from both sides of corner to vent edges. For exhaust air, no minimum distances.

#### With volume flow regulator



# With filter insert/without insert



### With volume flow regulator and filter

